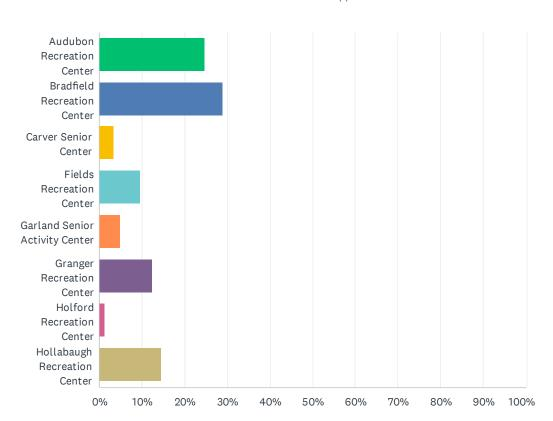
Q1 What Recreation Center are you filling this form out for?

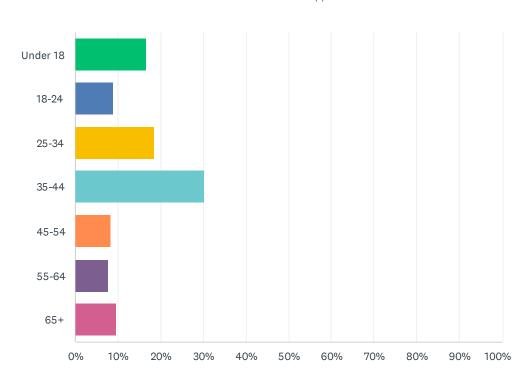




ANSWER CHOICES	RESPONSES	
Audubon Recreation Center	24.83%	36
Bradfield Recreation Center	28.97%	42
Carver Senior Center	3.45%	5
Fields Recreation Center	9.66%	14
Garland Senior Activity Center	4.83%	7
Granger Recreation Center	12.41%	18
Holford Recreation Center	1.38%	2
Hollabaugh Recreation Center	14.48%	21
TOTAL		145

Q2 What is your age group?

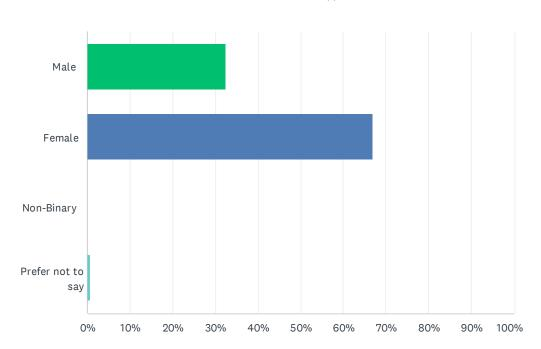
Answered: 145 Skipped: 0



ANSWER CHOICES	RESPONSES	
Under 18	16.55%	24
18-24	8.97%	13
25-34	18.62%	27
35-44	30.34%	44
45-54	8.28%	12
55-64	7.59%	11
65+	9.66%	14
TOTAL		145

Q3 What is your gender?

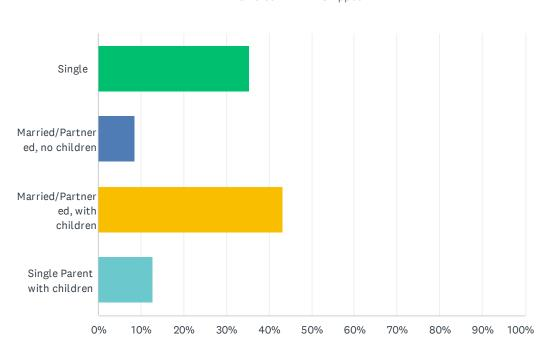
Answered: 145 Skipped: 0



ANSWER CHOICES	RESPONSES	
Male	32.41%	47
Female	66.90%	97
Non-Binary	0.00%	0
Prefer not to say	0.69%	1
TOTAL		145

Q4 What is your household compostition?

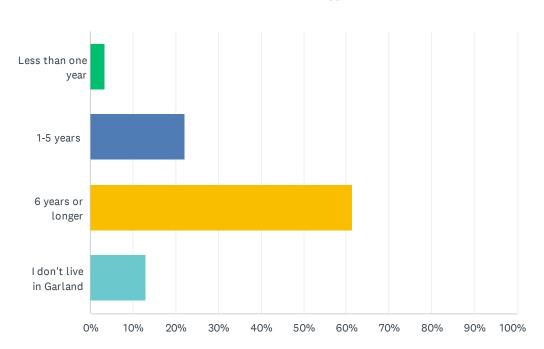
Answered: 141 Skipped: 4



ANSWER CHOICES	RESPONSES	
Single	35.46%	50
Married/Partnered, no children	8.51%	12
Married/Partnered, with children	43.26%	61
Single Parent with children	12.77%	18
TOTAL	14	41

Q5 How long have you lived in Garland?

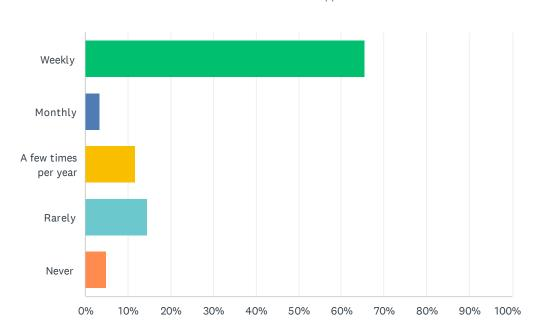
Answered: 145 Skipped: 0



ANSWER CHOICES	RESPONSES	
Less than one year	3.45%	5
1-5 years	22.07%	32
6 years or longer	61.38%	89
I don't live in Garland	13.10%	19
TOTAL		145

Q6 How often do you visit this center?

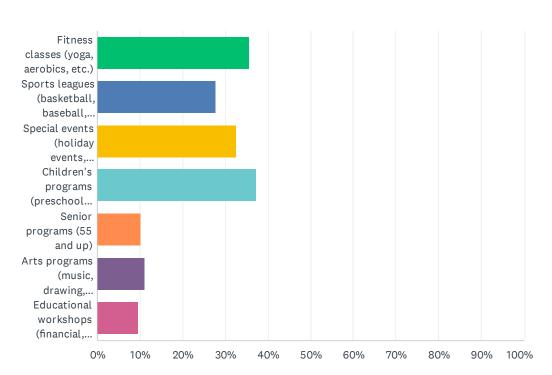




ANSWER CHOICES	RESPONSES	
Weekly	65.52%	95
Monthly	3.45%	5
A few times per year	11.72%	17
Rarely	14.48%	21
Never	4.83%	7
TOTAL		145

Q7 What activities or programs have you participated in at this center? (Check all that apply)





ANSWER CHOICES	RESPONSES	
Fitness classes (yoga, aerobics, etc.)	35.71%	45
Sports leagues (basketball, baseball, soccer, football, etc.)	27.78%	35
Special events (holiday events, festivals, etc.)	32.54%	41
Children's programs (preschool arts, sports, etc.)	37.30%	47
Senior programs (55 and up)	10.32%	13
Arts programs (music, drawing, painting, etc.)	11.11%	14
Educational workshops (financial, language, etc.)	9.52%	12
Total Respondents: 126		

Q8 How would you rate your overall experience at this center?

Answered: 145 Skipped: 0

4.8*

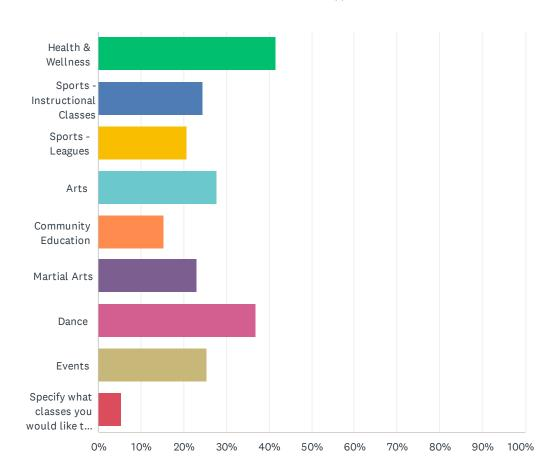
average rating



	POOR	FAIR	AVERAGE	GOOD	EXCELLENT	HAVE NOT PARTICIPATED	TOTAL	WEIGHTED AVERAGE
☆	0.00%		2.07% 3	13.10% 19	82.07% 119	2.07%	145	4.80

Q9 What types of programs would you like to see offered at this center? (Check all that apply)

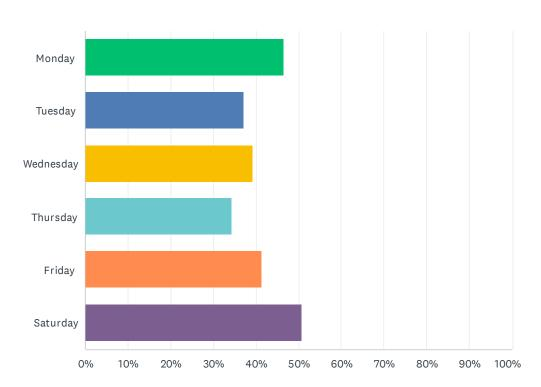




ANSWER CHOICES	RESPONSES	
Health & Wellness	41.54%	54
Sports - Instructional Classes	24.62%	32
Sports - Leagues	20.77%	27
Arts	27.69%	36
Community Education	15.38%	20
Martial Arts	23.08%	30
Dance	36.92%	48
Events	25.38%	33
Specify what classes you would like to see offered.	5.38%	7
Total Respondents: 130		

Q10 What day of the week are most convenient for you to participate in programs? (check all that apply)

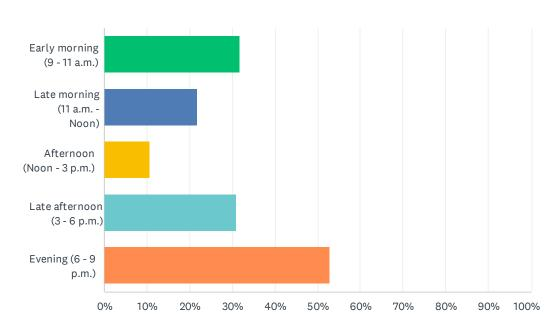




ANSWER CHOICES	RESPONSES	
Monday	46.43%	65
Tuesday	37.14%	52
Wednesday	39.29%	55
Thursday	34.29%	48
Friday	41.43%	58
Saturday	50.71%	71
Total Respondents: 140		

Q11 What time of day are you available to attend programs? (check all that apply)

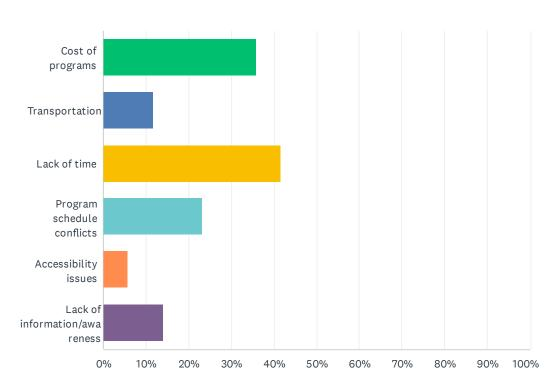




ANSWER CHOICES	RESPONSES	
Early morning (9 - 11 a.m.)	31.69%	45
Late morning (11 a.m Noon)	21.83%	31
Afternoon (Noon - 3 p.m.)	10.56%	15
Late afternoon (3 - 6 p.m.)	30.99%	44
Evening (6 - 9 p.m.)	52.82%	75
Total Respondents: 142		

Q12 What barriers prevent you from participating in programs at this center? (check all that apply)





ANSWER CHOICES	RESPONSES	
Cost of programs	35.83%	43
Transportation	11.67%	14
Lack of time	41.67%	50
Program schedule conflicts	23.33%	28
Accessibility issues	5.83%	7
Lack of information/awareness	14.17%	17
Total Respondents: 120		

Q13 Please provide any additional comments or suggestions you have for this center?

Answered: 40 Skipped: 105